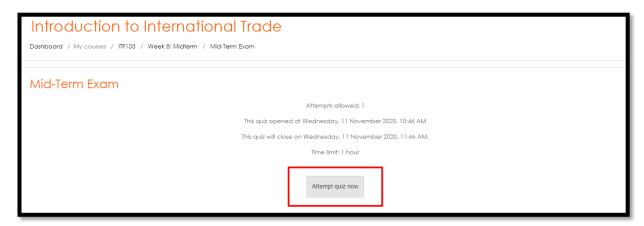


## TAKING THE EXAM IN THE DISTANCE EDUCATION SYSTEM

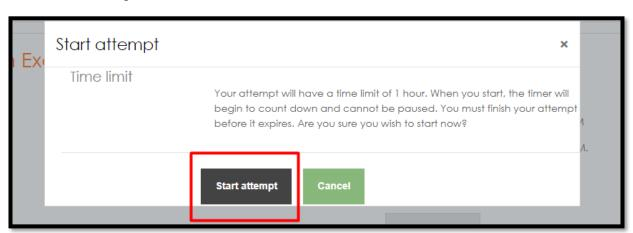
Click on the course you will take the exam in the My Courses section and go down to the relevant week. Then click "Mid-Term Exam".



The screen that opens contains information such as the exam start and end date and the duration of the exam. Click "Attempt Quiz Now" to start the exam.



## Click "Start Attempt".

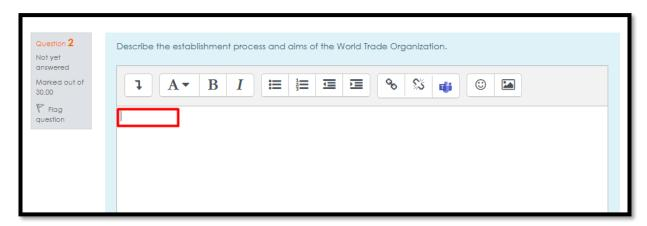





Click on the option you think is correct for multiple choice questions.



For questions that require written answers, you can write your answer directly.



After answering all the questions, click "Finish Attempt" to finish the exam.





If you have time at this stage, you can return to or end the exam. Click "Return to Attempt" to go back; Click "Submit All and Finish" to finish the exam.



In the confirmation screen that opens, click on the "Submit All and Finish" button again.

